JMW2-UMW4

CONFINEMENT SFRIFS

SURFACE LUMINAIRE

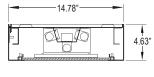
CLAMSHELL DESIGN FOR MAX. TO SUPERMAX SECURITY

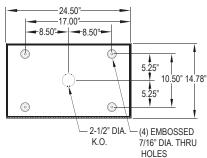


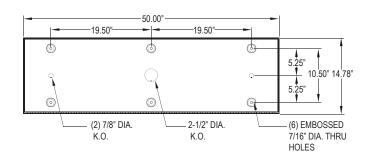




DIMENSIONAL DATA







PROJECT:	
Туре:	
Product:	
Approved:	
Date:	

FEATURES

The New Star "UMW2-UMW4" Confinement clamshell fixture is designed for max to super security application

- · 16-12 gauge die formed steel or stainless steel clam shell housing with full length continuous staked piano hinge with welded end
- · Reinforced internal sidewall
- · Maximum to super maximum security application
- · Wide variety of lens options held in place with Z-Channel and weld studs
- · Torx head center pin screws standard
- · Black neoprene gasket around door frame to prevent light leaks

Locker Rooms

- Clamshell design incorporates a contraband drop slot gap between the ceiling and the back of fixture
- Optional wet location

APPLICATION

- · Confinement
- · Psychiatric Wards · Detention Centers
- · Public Housing Complexes
- Transportation Applications
- Athletic Facilities

SPECIFICATION FEATURES

HOUSING:

Die formed, seam welded, and ground smooth (specify material and gauge). Incorporates a removable reflector unitized with all electrical components for easy installation and maintenance.

BACKPLATE:

Die formed with contraband drop slot and embossed mounting holes(materials and gauge to match housing). Security caulking between ceiling and fixture is not required with this back plate design.

HINGE:

16 gauge full length continuous, staked piano hinge, with welded ends. to prevent removal (material to match housing).

LENS / LENS RETENTION:

Lens per specification (see options) and secured by "Z" retainers with weld studs spaced six inches apart for maximum strength.

ELECTRONICS:

Fluorescent:

Electronic Ballast <10% THD standard, RIF available. Lamps by others.

LED:

Available in three standard color temperatures $3500^{\circ}\text{K,}4000^{\circ}\text{K}~\&~5000^{\circ}\text{K}.$ Other color temperatures available, consult factory.

LED NIGHT LIGHT:

Integrated switch allows light selection at 100%.70%.40% and 10% levels

GASKET:

Black neoprene gasket around door frame to prevent light leaks

FASTENERS: Tamper resistant countersunk, flat head Torx

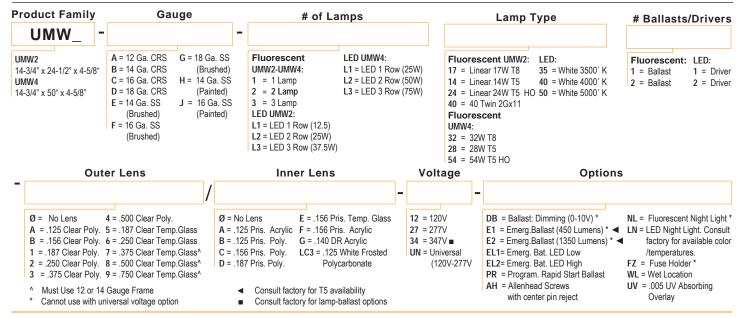
screws with center pin reject

Polyester powdercoat with 92% reflectance, following a 5 stage iron phosphate pretreatment

LABEL:



ORDERING INFORMATION





Specifications and Dimensions are subject to change without notice. For additional options and dimensional details please consult your New Star Lighting Representative. For specific electronic ballast, specify brand and catalog number

UMW2-UMW4



Based on a .125 Clear Polycarbonate Outer lens / .125 Prismatic Acrylic Inner lens				
# ROWS	WATTAGE	EFFICACY (lm/W)	DELIVERED LUMENS	
1 Rw	(12.5W)	110	1,375 LMS	
2 Rw	(25.0W)	110	2,750 LMS	
3 Rw	(37.5W)	110	4,125 LMS	
1 Rw	(25.0W)	110	2,750 LMS	
2 Rw	(50.0W)	110	5,500 LMS	
3 Rw	(75.0W)	110	8,250 LMS	
	# ROWS 1 Rw 2 Rw 3 Rw 1 Rw 2 Rw	# ROWS WATTAGE 1 Rw (12.5W) 2 Rw (25.0W) 3 Rw (37.5W) 1 Rw (25.0W) 2 Rw (50.0W)	# ROWS WATTAGE EFFICACY (Im/W) 1 Rw (12.5W) 110 2 Rw (25.0W) 110 3 Rw (37.5W) 110 1 Rw (25.0W) 110 2 Rw (25.0W) 110	

TAKE AN ADDITIONAL 20% OFF DELEIVERED LUMENS WHEN SPECIFYING THE LC3 LENS