53 LED SERIES



PROJECT:	_
TYPE:	_
PRODUCT:	_
APPROVED BY:	_

PRODUCT FEATURES

- Intended for Minimum to Supermax Correctional Facilities, Detention Centers, Catwalks, Dayrooms, and more
- Available in 1x1, 1x2, 1x4, 2x2, 2x4 inset doorframe design for surface mount installation
- Removable reflector unitized with continuous piano hinge
- This product is Made in America and complies with the Buy American Act



53 Series









ORDERING INFORMATION

Example: 5322-A-L235-1C-B/A-UN

53								
Series	Size* 11 = 1x1 12 = 1x2 14 = 1x4 22 = 2x2 24 = 2x4 *Nominal Size. Dimensional Data on Page 2.	B = 14Ga. C = 16Ga. D = 18Ga. E = 14Ga. F = 16Ga. G = 18Ga. H = 14Ga. J = 16Ga.	CRS Painted CRS Painted CRS Painted CRS Painted SR (Brushed) SR (Brushed) SR (Brushed) SR (Brushed) SR (Painted) SR (Painted) SR (Painted) SR (Painted)	Lumen Output 5311: L1 = Standard L2 = Medium 5312-14: L2 = Standard L3 = Medium 5322: L2 = Low L4 = Standard L6 = Medium 5324: L2 = Low L4 = Standard L6 = Medium L8 = High	time of quote. Must not e	xceed	Color Temp. 35 = 3500K 40 = 4000K 50 = 5000K	Circuits 1C = 1 Circuit 2C = 2 Circuits* *Refers to Inboard/ Outboard control.
	'	'					•	•
Outer Lens Inner Lens 0 = No Lens A = .125 Prismat A = .125 Clear Poly. B = .125 Prismat B = .156 Clear Poly. C = .156 Prismat 1 = .187 Clear Poly. D = .187 Prismat 2 = .250 Clear Poly. F = .156 Prismati 3 = .375 Clear Poly. G = .140 DR Acry 5 = .187 Clear Temp. Glass LC3 = .125 White 6 = .250 Clear Temp. Glass* *Not rated for Wet 8 = .500 Clear Temp Glass* *Not rated for Wet		tic Poly. tic Poly. tic Poly. tic Poly. tic Acrylic ylic* e Frosted Poly.	Voltage 12 = 120V 27 = 277V 34 = 347V UN = Universal (120V - 277V)	Options DM = 0-10V dimming with 10-100% range DM1 = 0-10V dimming with 1-100% range EL1 = Emerg. Bat. LED Low (1100-1250 Im)* EL2 = Emerg. Bat. LED Low (1900-2000 Im)* FZ1 = Fuse (120V) FZ2 = Fuse (277V) LN = LED Night Light* AH = Allen head screws WL = Wet Location		00% range 0-1250 lm)*		
9 = .750 Clear Temp. Glass* LC3 = .125 White Frosted Poly. *Must use with 12Ga. or 14Ga. frame					months at battery co **3500K. N	batteries should be fully nd kept between 0°C-25 spacity. Ion-dimming. Integrated 10%, 70%, 40% and 10% le	°C to maintain optima d switch allows light	



Specifications and dimensions are subject to change without notice. For additional options and dimensional details, please consult your New Star Lighting representative.

© 2025, New Star Lighting. All rights reserved. Unauthorized duplication or distribution is prohibited.



SPECIFICATIONS

HOUSING: Die-formed, seam welded, and ground smooth cold rolled steel or stainless steel non-clamshell design. Incorporates a removable reflector unitized with all electrical components for easy installation and maintenance.

DOORFRAME: Die-formed one-piece inset doorframe with tightly closed mitred corners, secured to housing with countersunk flat head Torx® fasteners. Material and gauge to match housing.

LENS: Outer and inner lens options secured by "Z" retainers with weld studs spaced six inches apart for maximum strength.

LED: Available in three color temperatures 3500K, 4000K, and 5000K with maximum 3-step MacAdam variation allowance. Other color temperatures available, consult factory. Minimum 50,000 hours with 70% lumen maintenance in a 25°C ambient temperature environment, compliant with IES LM-80 testing standards.

ELECTRICAL: 120-277VAC or 347VAC, 50/60HZ electrical input high power factor electronic, constant current driver (<20% THD, >0.9 PF). Standard 0-10V driver provided. Optional dimming function (DM) with 10-100% range.

FASTENERS: Tamper-resistant Torx® head fasteners.

FINISH: White powder coat finish following multi-stage iron phosphate pretreatment.

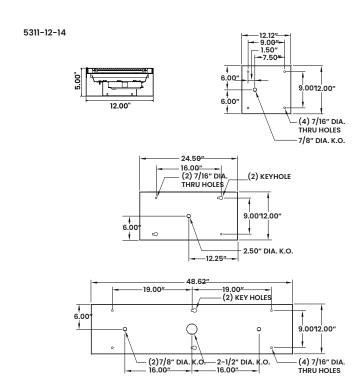
INSTALLATION: Surface installation.

WARRANTY: New Star Promise.

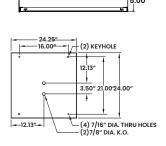
LABEL: Fixture is certified to UL standards by Intertek Testing Labratory for Wet Locations. This product is Made in America and complies with the Buy American Act (BAA).

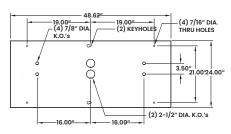
DIMENSIONAL DATA

Fixture weight varies and is dependent upon chosen specifications. Consult factory for additional information. Average weight of the 5312 is 30lbs. Average weight of the 5314 is 60lbs. Average weight of the 5322 is 35lbs. Average weight of the 5324 is 70lbs.



5322-24







The 53 LED Series is covered by our New Star Promise.

Our promise means we will repair or replace any of our High Abuse or Vandal-Resistant architectural luminaires when installed according to our instructions for the life of the original installation if the fixture should fail due to physical abuse*.

*Damage caused by gunfire and chemical reactions is not covered by the New Star Promise.



Specifications and dimensions are subject to change without notice. For additional options and dimensional details, please consult your New Star Lighting representative.

53 LED SERIES



PERFORMANCE DATA

*Data is with 80 CRI chip at 4000K. LEDs are frequently updated therefore values may change without notice.

MODEL	OUTPUT	COLOR TEMP.	LUMENS DELIVERED	EFFICACY (Im/W)	INPUT POWER (W)
5311		3500K	1450	90	15
	L1 = Standard	4000K	1500	100	15
		5000K	1560	104	15
		3500K	3300	110	30
	L2 = Medium	4000K	3450	115	30
		5000K	3900	130	30
		3500K	2875	115	25
	L2 = Standard	4000K	3000	120	25
F212		5000K	3125	125	25
5312		3500K	4180	110	38
	L3 = Medium	4000K	4370	115	38
		5000K	4560	120	38
	L2 = Standard	3500K	5750	115	50
		4000K	6000	120	50
5314		5000K	6250	125	50
5314		3500K	8250	110	75
	L3 = Medium	4000K	8625	115	75
		5000K	9000	120	75
	L2 = Low	3500K	3000	120	25
		4000K	3125	125	25
		5000K	3250	130	25
	L4 = Standard	3500K	6000	120	50
5322		4000K	6250	125	50
		5000K	6500	130	50
		3500K	8650	115	75
	L6 = Medium	4000K	9000	120	75
		5000K	9375	125	75

53 LED SERIES



PERFORMANCE DATA

*Data is with 80 CRI chip at 4000K. LEDs are frequently updated therefore values may change without notice.

MODEL	OUTPUT	COLOR TEMP.	LUMENS DELIVERED	EFFICACY (Im/W)	INPUT POWER (W)
	L2 = Low	3500K	6000	120	50
		4000K	6250	125	100
		5000K	6500	130	50
	L4 = Standard	3500K	12000	120	100
		4000K	12500	125	100
5004		5000K	13000	130	100
5324	L6 = Medium	3500K	17250	115	150
		4000K	18000	120	150
		5000K	18750	125	150
	L8 = High	3500K	23000	115	200
		4000K	24000	120	200
		5000K	25000	125	200