# **57R LED SERIES**



PROJECT:	
TYPE:	
PRODUCT:	
APPROVED BY:	

#### **PRODUCT FEATURES**

- Intended for Minimum to Supermax Correctional Facilities, Detention Centers, Public Housing, Athletic Facilities, and more
- · Recessed ceiling mount; grid or flange
- · Available in 1x2, 1x4, 2x2, 2x4 inset doorframe design, secured to housing with countersunk Torx® fasteners
- · Recessed ceiling mount; grid or flange
- Incorporates a removable reflector unitized with all electrical components for easy installation and maintenance
- · Lens secured by "Z" retainers with welded studs spaced six inches apart for maximum strength
- This product is Made in America and complies with the Buy American Act requirements (BAA)



57R Series

# CULUS (CRATED) (RATED)











## **ORDERING INFORMATION**

Example: 57R12-A/A-L2401C-A/B-UN

57	R					
Series	Mounting	Size	Housing	Frame	Lumen Output	Color Temp.
	R = Recessed	<b>12</b> = 1x2	A = 12Ga. CRS Painted	A = 12Ga. CRS Painted	57R12-14:	<b>35</b> = 3500K
	(Grid/Flange)	<b>14</b> = 1x4	B = 14Ga. CRS Painted	B= 14Ga. CRS Painted	<b>L2</b> = Low	<b>40</b> = 4000K
		<b>22</b> = 2x2	C = 16Ga. CRS Painted	<b>C</b> = 16Ga. CRS Painted	L3 = High	<b>50</b> = 5000K
		<b>24</b> = 2x4	<b>D</b> = 18Ga. CRS Painted	E = 14Ga. SS Brushed	CL = Custom Lumen Output**	
			<b>E</b> = 14Ga. SS	F = 16Ga. SS Brushed	57R22-24:	
		*Nominal Size.	<b>F</b> = 16Ga. SS	H = 14 Ga. SS Painted	<b>L2</b> = Low	
		Dimensional	<b>G</b> = 18Ga. SS	J = 16 Ga. SS Painted	L4 = Standard	
			H = 14Ga. SS Painted		L6 = Medium	
			J = 16Ga. SS Painted		L8 = High	
			K = 18Ga. SS Painted		CL = Custom Lumen Output**	
					*Subject to change. Performance Data on page 3.  **Must be specified at time of quote. Must not exceed fixture maximum output. Must specify "DMI" if selecting dimming.	

Circuits	Outer Lens	Inner Lens	Voltage	Options
1C = 1 Circuit	0 = No Lens	A = .125 Prismatic Acrylic	<b>12</b> = 120V	<b>FZ1</b> = Fuse (120V)
2C = 2 Circuits*	A = .125 Clear Poly.	B = .125 Prismatic Poly.	<b>27</b> = 277V	<b>FZ2</b> = Fuse (277V)
	B = .156 Clear Poly.	C = .156 Prismatic Poly.	<b>34</b> = 347V	LN = LED Night Light*
*Allows for Inboard/	1 = .187 Clear Poly.	<b>D</b> = .187 Prismatic Poly.	<b>UN</b> = Universal	EL1 = Emerg. Bat. LED Low (10W)**
Outboard control	<b>2</b> = .250 Clear Poly.	F = .156 Prismatic Acrylic	(120V - 277V)	EL2 = Emerg. Bat. LED High (20W)**
	<b>3</b> = .375 Clear Poly.	<b>G</b> = .140 DR Acrylic		AH = Allen Head fasteners with center pin reject
	<b>5</b> = .187 Clear Temp. Glass	H = .125 White Frosted Acrylic		AM = Antimicrobial finish on exposed surfaces
	<b>6</b> = .250 Clear Temp. Glass	LC3 = .125 White Frosted Poly.		
	<b>7</b> = .375 Clear Temp. Glass*			*3500K non-dimming Night Light with integrated switch
	8 = .500 Clear Temp Glass*			allows light levels at 100%, 70%, 40% and 10%.  **If stored, batteries should be fully recharged every six
	9 = .750 Clear Temp Glass*			months and kept between 0°C-25°C to maintain optimal battery capacity.
	*Must use with 12Ga. or 14Ga. frame			
	'			



### **New Star Lighting**

2225 W Pershing Rd, Chicago, IL 60609 (773) 847-1400 www.newstarlighting.com

Specifications and dimensions are subject to change without notice. For additional options and dimensional details, please consult your New Star Lighting representative.

© 2025, New Star Lighting. All rights reserved. Unauthorized duplication or distribution is prohibited.

## **57R LED** SFRIFS

# NewStarLighting

#### **SPECIFICATIONS**

**HOUSING:** Die-formed, seam welded, and ground smooth housing in cold rolled steel or stainless steel housing (specify gauge). Incorporates a removable reflector unitized with all electrical components for easy installation and maintenance.

**FRAME:** Die-formed one-piece inset doorframe with mitred corners secured to housing with countersunk Torx® fasteners, available in cold rolled steel or stainless steel.

**HINGE:** 16-Gauge full length continuous, staked piano hinge, with welded ends to prevent removal (material to match housing).

**LENS:** Lens per specification (see options) and secured by "Z" retainers with welded studs spaced six inches apart for maximum strength.

**LED:** Available in three color temperatures 3500K, 4000K, and 5000K with maximum 3-step MacAdam variation allowance. Other color temperatures available, consult factory. Minimum 50,000 hours with 70% lumen maintenance in a 25°C ambient temperature, compliant with IES LM-80 testing standards.

**ELECTRICAL:** 120-277VAC or 347VAC, 50/60HZ electrical input high power factor electronic, constant current driver (<20% THD, >0.95 PF). Standard 0-10V dimming with 1-100% range.

FASTENERS: Tamper-resistant Torx® head fasteners.

**FINISH:** White powder coat finish following multi-stage iron phosphate pretreatment.

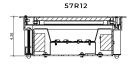
**GASKET:** Black neoprene gasket around interior door frame to prevent light leaks.

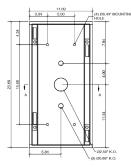
INSTALLATION: Recessed mounting accommodates Grid and Flange installations. Recessed fixtures will be supplied with adjustable swing arms that can be used for Flange applications or taped to the side for Grid applications. Recessed install compatible with 1-1/2" and 15/16" Grid systems. Mounting for custom ceilings available, consult factory.

WARRANTY: New Star Promise.

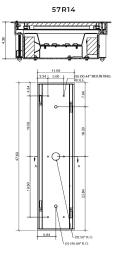
LABEL: Fixture is certified to UL standards for Wet Locations. This product is Made in America and complies with the Buy American Act (BAA).

#### **DIMENSIONAL DATA**



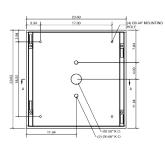


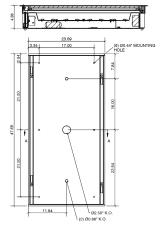
57R22



57R24

Jez







The 57R LED Series is covered by our New Star Promise.

Our promise means we will repair or replace any of our High Abuse or Vandal-Resistant architectural luminaires when installed according to our instructions for the life of the original installation if the fixture should fail due to physical abuse\*.

\*Damage caused by gunfire and chemical reactions is not covered by the New Star Promise.

Specifications and dimensions are subject to change without notice. For additional options and dimensional details, please consult your New Star Lighting representative.

# **57R LED** SERIES



### **PERFORMANCE DATA**

\*Data is with 80 CRI chip at 4000K. LEDs are frequently updated therefore values may change without notice.

MODEL	ОИТРИТ	COLOR TEMP.	LUMENS DELIVERED	EFFICACY (Im/W)	INPUT POWER (W)
		3500K	2875	115	25
	L2 = Low	4000K	3000	120	25
E7D10		5000K	3125	125	25
57R12		3500K	4180	110	38
	L3 = High	4000K	4370	115	38
		5000K	4560	120	38
		3500K	5750	115	50
	L2 = Low	4000K	6000	120	50
57014		5000K	6250	125	50
57R14		3500K	8250	110	75
	L3 = High	4000K	8625	115	75
		5000K	9000	120	75
		3500K	3000	120	25
	L2 = Low	4000K	3125	125	25
		5000K	3250	130	25
	L4 = Standard	3500K	6000	120	50
		4000K	6250	125	50
F7D00		5000K	6500	130	50
57R22	L6 = Medium	3500K	8625	115	75
		4000K	9000	120	75
		5000K	9375	125	75
	L8 = High	3500K	11500	115	100
		4000K	12000	120	100
		5000K	12500	125	100
	L2 = Low	3500K	6000	120	50
		4000K	6250	125	50
		5000K	6500	130	50
	L4 = Standard	3500K	12000	120	100
		4000K	12500	125	100
		5000K	13000	130	100
57R24	L6 = Medium	3500K	17250	115	150
		4000K	18000	120	150
		5000K	18750	125	150
		3500K	23000	115	200
	L8 = High	4000K	24000	120	200
		5000K	25000	125	200

Specifications and dimensions are subject to change without notice. For additional options and dimensional details, please consult your New Star Lighting representative.