

| Project: | |
|-----------|--|
| Туре: | |
| Product:_ | |

VICTORY WIDE FLUORESCENT

SPECIFICATION FEATURES

HOUSING: Marine grade extruded aluminum frame with cast aluminum endcaps.

Includes knockouts for surface conduit and tandem mounting.

LENS: Linear ribbed clear and white polycarbonate lens available in two

thicknesses.

LENS RETENTION: Unique swing rail design for ease of lens removal for maintenance.

ELECTRONICS: Electronic Ballast < 10% THD standard.

REFLECTOR: Faceted 22Ga. specular aluminum for maximum rigidity and

controlled light distribution.

FASTENERS: Phillips flat head screws (3 screws on each side).

FINISH: 5 stage wash and pre-treatment with a white polyester powder

coat finish.

GASKET: EPDM gasketing to prevent water and dust infiltration.

APPLICATION:

Public Areas, Corridors, Stairways, Underpasses, Parking Garages,

Restrooms, Lobbies, Schools, and more.

MOUNTING:

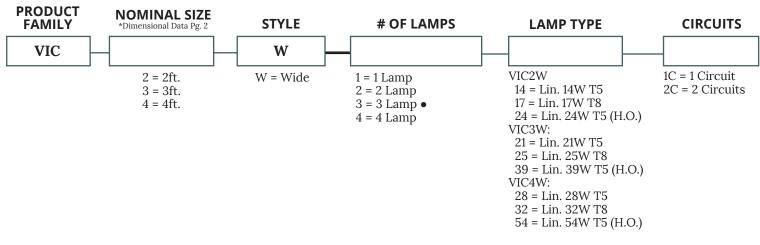
Surface Wall Mount Installation.

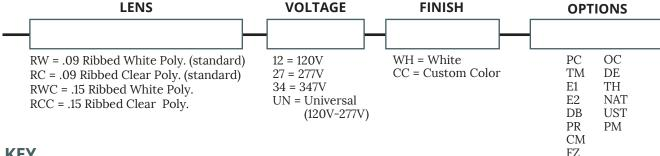
LABEL:

Fixture is certified to UL standards by Intertek Testing Laboratories.



ORDERING INFORMATION





KEY

PC = Photocell (Flat end cap only)

TM = Tandem Mount Option, consult factory.

E1 = Emergency Battery Low

E2 = Emergency Battery High

DB = Dimming Ballast

PR = Program Rapid Start

CM = Corner Mount

FZ = Fuse*

- OC = Occupancy Sensor
- DE = Decorative end caps
- TH = Torx Head Screws
- NAT = Natatorium finish UST = Unistrut Mounting Plate
- PM = Pendant Mount
- * Cannot use with UN voltage
- Cannot use with Occ Sensor





Standard (flat) End Cap Decorative End Cap

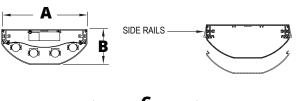
Specifications and Dimensions are subject to change without notice.

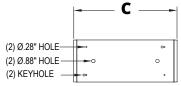
For additional options and dimensional details please consult your New Star Lighting Representative.

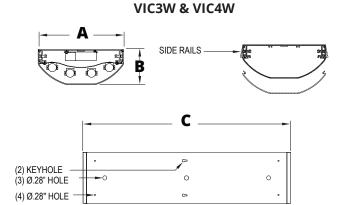
Page 1/2

DIMENSIONAL DATA

VIC2W







| | A | В | С |
|-------|--------|-------|--------|
| VIC2W | 10.50" | 4.35" | 25.80" |
| VIC3W | 10.50" | 4.35" | 37.81" |
| VIC4W | 10.50" | 4.35" | 49.80" |